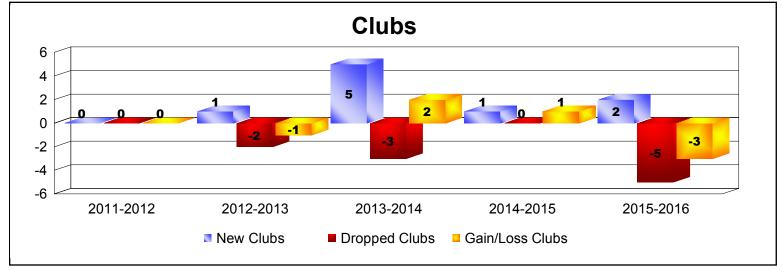
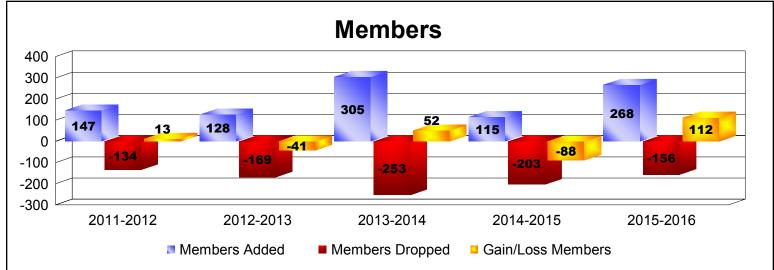
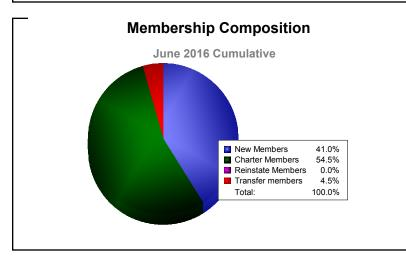
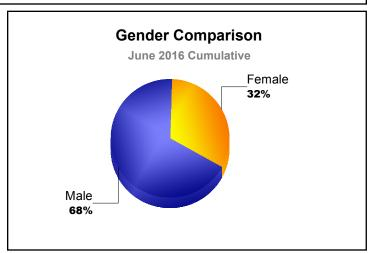
District 105EA As of June 2016 Cumulative

Year	New Clubs	Dropped Clubs	Gain/ Loss Clubs	New Members	Charter Members	Reinstate Members	Transfer Members	Total Member Added	Total Members Dropped	Gain/ Loss Members
2011-2012	0	0	0	132	0	6	9	147	-134	13
2012-2013	1	-2	-1	81	20	4	23	128	-169	-41
2013-2014	5	-3	2	164	119	5	17	305	-253	52
2014-2015	1	0	1	84	22	2	7	115	-203	-88
2015-2016	2	-5	-3	110	146	0	12	268	-156	112
Average	2	-2	0	114	61	3	14	193	-183	10









MBR0065 Page 1 of 1 9/15/2016 10:42:24AM